SEEDDESIGN





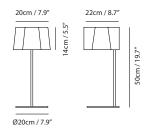
ZHE D provides for a desk lamp version of the ZHE P. ZHE is inspired by a wood from the Orient that is hard as rock. The metal lampshade is meticulously and deliberately hand welded together to resemble a cluster or rocks. Look closely and notice how each metal plate is a bit asymmetrical yet they all fit seamlessly together. Wooden stoppers under each frosted diffuser not only introduce warm elements of the wood, but functionally they soften up the overall light source. ZHE D is small in scale but substantial in design.

By Li, Hui Lun 李慧倫





matt black w / red textile cord



Zhe Table

Model SQ-2322MD

Material

steel

Light Source

E26 1 x Max 60W

Weight

2.8kg / 6.2lb


Cord

200cm / 78.7"

Color

matt black w / red textile cord

ZHE





ZHE is inspired by a wood from the Orient that is hard as rock. The metal lampshade is meticulously and deliberately hand welded together to resemble a cluster or rocks. Look closely and notice how each metal plate is a bit asymmetrical yet they all fit seamlessly together. Wooden stoppers under each frosted diffuser not only introduce warm elements of the wood, but functionally they soften up the overall light source. ZHE exemplifies subtle illumination in a grand scale.

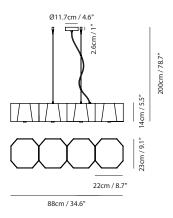
By Li, Hui Lun 李慧倫

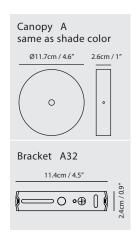




matt black

matt white





ZHE Pendant P4

Model

SQ-2322MPL4

Material steel, glass, wood

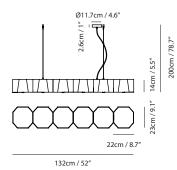
Light Source E26 4 x Max 100W

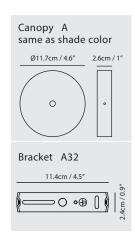
Weight 7.6kg / 16.7lb

Color









ZHE Pendant P6

Model SQ-2322MPL6

3Q 2322IVII 20

Material steel, glass, wood

Light Source E26 6 x Max 100W

Weight 10.8kg / 23.8lb

Color

